

Features:

- **Dc-Dc Step-Down Converter**
- **Constant Current**
- **High Power LED Driver**
- Wide Input Voltage Range
- High Efficiency (Up to 95%)
- **Remote Control Function:**
- **Dimming Function:**
 - PWM / Analog Voltage control (0~100%)
- 24 Pin Dip With Industry Standard Package And Pinout



SCHMID-M



Specifications: At nominal Input, rated output current and 25°C

DC Input Voltage 5-33V(24V Recommended)

> Output Voltage 2-30V

> Output Current 1500mA (±5%Accuracy)

> Efficiency at Full Load 95% max. (See Note 1)

Operating Frequency 260KHz

> Short Circuit Protection Regulated at the rated model current

Output Open Protection No Load

100uF max. Capacitive Load

> Output Ripple and Noise 300mVp-p max. Case Material **Nickel-Coated Copper with**

Non-Conductive Base

Potting Material **Epoxy (Flammability UL94V-0)**

Dimensions 1.25×0.8×0.43 inches (31.8 × 20.3 × 11mm)

Operating Temperature Range -40°C ~ +70°C (Free air convection)

Storage Temperature Range -40°C~+125°C

Remote ON/OFF DC ON Open or 0V< V_R <0.6V

(Leave open if not used) DC OFF $0.6V < V_R < 5V (1mA max.)$

Dimming Control 200Hz PWM Frequency (10%~90%)

Analog Voltage (0%~100%) (Leave open if not used)

0~4.5V (1mA max.)

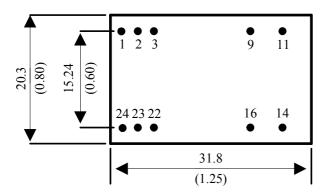
Relative Humidity 95%

Schmid Multitech GmbH - 1 -

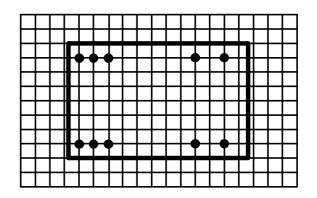
HIGH POWER LED DRIVER

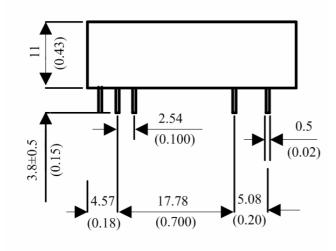
Mechanical Specifications:

Bottom View



Recommended Pin Patterns
Bottom View (2.54mm / 0.1inch grids)





Pin Connections:

Pin	
1	Remote Control On/Off
2 & 3	-Vin
9	NC
11	NC
14	LED+
16	LED -
22 & 23	+Vin
24	DIM

NC: No Connections

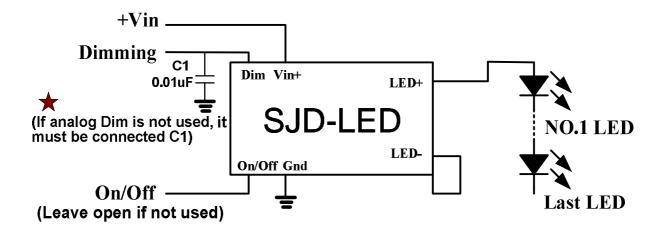
Tolerance	Millimeters	Inches
	.X ± 0.25	.XX ±0.01
	.XX ±0.25	.XXX±0.01
Pin	±0.05	±0.002

Note:

- 1. All specifications are typical at Ta=25°C, nominal input voltage, resistive load and current unless otherwise noted.
- 2. Specifications subject to change without notice.

HIGH POWER LED DRIVER

Application Circuits:



Schmid Multitech GmbH - 3 -