


Overheating Protector

self resetting current sensitive

Type F1

General

- Very compact construction
- · Extremly flat case
- Welded leads guarantees reliable and stable mechanical and thermal connections.
- Constant contact resistance is guaranteed by the selection of optimal contact material, high contact pressure and sliding contacts..
- Instantaneous shut-down and short contact bounces due to a reliably operating bimetal snap-action disc.
- Excellent thermal response is provided by symmetrical construction of the switch. Short response times are achieved by an excellent thermal conductivity of the plastic case. As both sides are equally sensitive, installation in any position is possible.
- Constant dimension, the overall size of the switch is independent from the diameter of the used lead. The connections for the leads are placed at the face side.
- · Patented design
- Fully automated production from the first to the last step. A permanent high quality level is ensured by an integrated 100% inspection of all parameters of the production.
- Custom-designed variations as f.e. SMD connectors



Description

TMC - thermal protectors series F1 are most efficient miniature bimetal switches, which contacts open when the nominal temperature is a They are adapted in ideal manner for the monitoring or sensor technology of electrical windings in motors, transformers as well as apparatus of different types. TMC Thermal Protectors establish all european, american and chinese standards.

Technical data

Technical data		
Contact function	Normally closed (snap action)	
Contact rating	10 000 cycles	
AC $\cos \varphi = 1.0$	250mA / 250 V	
DC	400 mA / 48 V	
Nominal temperature (NST)	60° C160° C	
	(in 5 K steps)	
Standard tolerance of NST	±5 K	
	(letter B)	
Reset temperature (RST)	$40 \pm 15 \mathrm{K}$	
	(below NST)	
Ambient temperature	T 180	
Contact resistance	< 90 m Ω	
Contact bounce	< 1 ms	
Dielectric strength	2 kV	
Resistance to tracking	PTI 175	
Protection class	adapted for mounting in protection clas. I + II	
Enclosure rating	IP00	

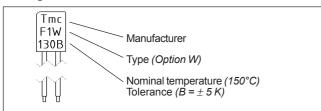
Action Type 2BM
Degree of pollution 250 V: 2
Degree of pollution 50 V: 3

For minimal voltages gold plated contacts can be offered

Approvals

Valid for	Institute	Standard	Approval number
Europa USA	VDE UL	EN60730 UL60730	40031452 E326354
Canada China	UL CQC	UL60730	

Coding



All rights reserved. Because TMC has no access to the details of the application, respectively, TMC is not able to take any liability for perhaps improper use of the

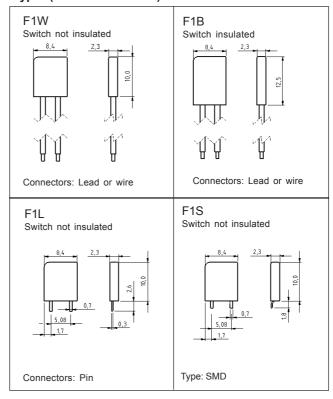
protector or for the violation of the claims of others, patent violation for

We reserve the right to modify specification and dimensions. Regarding the information of this brochure there can not lay claim of liability or to acceptance guarantee.

This new data sheet obsoletes all previous issues.

Status 07/12

Types (Dimensions in mm)



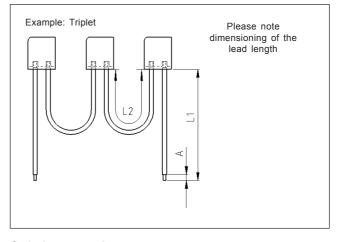
Standard leads: Stranded wires 0,25 mm², 100 resp. 300 mm length

Insulation class B: Colour yellow Insulation class F: Colour white

Standard stripping: 5 mm

Other leads, stripping ,colours and multiple wiring (double, triple or others) on request

Special wiring



Ordering example

