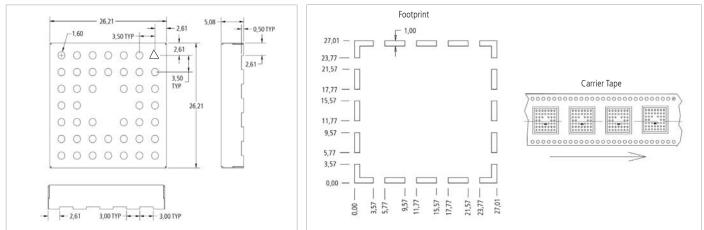
STANDARD SURFACE MOUNT SHIELD ONE-PIECE

DESIGN SPECIFICATIONS

PART NUMBER	MAXIMUM OVERALL DIMENSION	MAXIMUM OVERALL HEIGHT	CARRIER TAPE WIDTH	CARRIER TAPE PITCH	PARTS PER REEL
BMI-S-103	1.032 x 1.032 (26,21 x 26,21)	.200 (5,08)	44 mm	32 mm	300

Dimensions (mm)



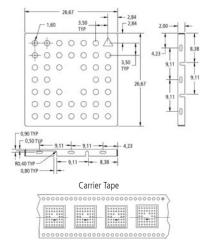
STANDARD SURFACE MOUNT SHIELD TWO-PIECE

DESIGN SPECIFICATIONS

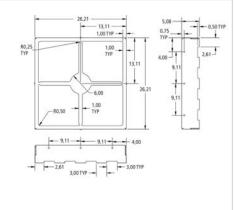
	PART NUMBER	MAXIMUM OVERALL DIMENSION	MAXIMUM OVERALL HEIGHT	CARRIER TAPE WIDTH	CARRIER TAPE PITCH	PARTS PER REEL
E	3MI-S-203-F	1.032 x 1.032 (26,21 x 26,21)	.200 (5,08)	44 mm	32 mm	300

The cover is ordered as a separate part. The part number is $\mathsf{BMI}\text{-}\mathsf{S}\text{-}\mathsf{2}\mathsf{O}3\text{-}\mathsf{C}$ and is packaged in the same quantity as the frame.

Dimensions (mm)



>



APPLICATIONS:

APPLICATIONS: • 32, 44, 52 pin PLCC • 121, 169 BGA • 48, 100 VQFP • 44, 48, 64, 80 QFP

- 32, 44, 52 pin PLCC
- 121, 169 BGA
- 48, 100 VQFP
- 44, 48, 64, 80 QFP

